

WHITE PAPER

Implementing the VoIP Network

A technical briefing series on VoIP and converged networks

Mark A. Miller, P.E. President DigiNet Corporation

Volume 3, August 2005



A technical briefing series on VoIP and converged networks

Table of Contents

Executive Summary
1. Challenges, Choices, and Concerns
2. Design and Implementation
3. Measuring Quality of Service
4. Interoperability Testing
5. Advice from the Veterans
6. Looking Ahead
7. Acronyms and Abbreviations

Executive Summary

This is the third of six technical briefing papers that examine the concepts, operation and analysis of converged networks. A converged network – one that combines voice, data, and other signal transmissions into a single, higher-speed network interface – is more complex than a single-purpose voice or data network. Because of this challenge, the design, implementation and testing of this infrastructure requires rigorous attention to details in order to present the end users with an acceptable Quality of Service (QoS).

The design and implementation phase can be divided into ten steps, beginning with a clear definition of the objectives for the converged network and defining the applications that this network must support. A systems requirement document provides guidance for the procurement process. Installation and testing plans include plans for testing between multivendor components. The installation phase should begin with a small pilot network in a lab or on one network segment to thoroughly test for reliable transport of all media — voice, video, fax, and data — over the converged infrastructure. Once the operation of the pilot program has been verified, the larger system can then be tested, deployed and documented.

Most end users have had experiences with voice calls over the PSTN that have been quite positive, with fast and reliable call setups and clear connections. These positive experiences have raised the bar of end user expectations, which means that the converged network must equal — if not exceed — these experiences in order to be considered successful. Many factors can influence QoS, including bandwidth of the communication channels, network loading factors, sources of echo within the network, and latency or delay. Several methods of measuring QoS, taken from both subjective and objective analysis approaches have been defined and are discussed in this paper.

Finally, a few guidelines are presented, contributed by network managers who have already installed converged networks, to make your journey down the converged network road a more positive experience.

1. Challenges, Choices, and Concerns for VoIP Network Implementations

In the first two installments of this series of technical briefing papers, we considered the concepts and challenges of a converged network, and the protocols that are required to support such a network architecture. Recall that a converged network is one that has the capabilities to transmit voice, data, fax, video, or some combination of these different signals. Furthermore, that architecture incorporates elements of both the Public Switched Telephone Network (PSTN) and Internet Protocol (IP)-based networks such as Virtual Private Networks (VPNs) and the Internet. For a successful implementation, the inherent nature of these dissimilar systems must be considered. Let's consider these issues from three perspectives: the challenge, the choices and the concerns.

The challenges are derived from the fundamental differences between voice and data networks – voice networks are connection-oriented, while data networks are connectionless; and therefore these two networks approach the flow of information quite differently. For example, voice networks were designed with an objective of 99.999% reliability, the "five nines" that is so frequently quoted. One of the fundamental reasons behind this requirement is life safety, such as contact with the police and other emergency agencies. If your house is on fire, you need to be able to reach the fire department quickly and reliably. The 99.999% reliability factor represents only two hours of downtime in 40 years of operation, which is an objective that few, if any, packet-switched data networks would be able to achieve.

In addition to differences in reliability, traditional voice and data networks were designed to provide different information transport services. Human communication is sensitive to endto-end transport delay, plus variations in that delay, which is known as iitter. Within the voice network, fixed communication paths are established with bandwidth and other resources dedicated for the duration of the call, which minimizes the delay and jitter. In addition, any loss of information can be recovered by the end users by simply asking their counterpart to repeat the last phrase. In contrast, traditional packetswitched networks do not establish a fixed end-to-end path but provide routing on a per-packet basis. Delay and jitter are of less concern, since it is likely that the large messages will have been divided into multiple packets at the transmitter (known as segmentation) and subsequently put back together at the receiver (known as reassembly). These two processes are typically part of the packet-switched architecture. However, if one of the packets in this sequence is lost, then the original message cannot be reassembled and passed to the application. In other words, packet networks can reassemble the original message given some packet delay and jitter, but cannot reassemble if a packet in the original sequence is entirely lost.

Second, a choice must be made regarding the vendor architecture that will be deployed. There are two fundamental types, plus some hybrid variations on these themes. The first architecture is based on a voice switching system known as a private branch exchange, or PBX. This architecture derived its origins from voice architectures such as PBX networks connecting end users within a single company location, or interlocation trunks connecting branch offices back to

A technical briefing series on VoIP and converged networks

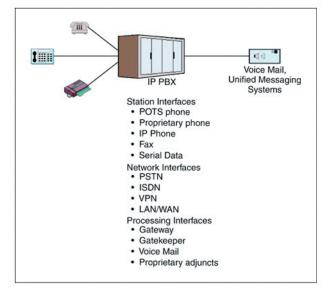


Figure 1a. IP PBX-based Converged Network Copyright © 2005 DigiNet Corporation

headquarters. As the interest in integrated voice and data communication within a single enterprise grew, additional PBX interfaces, such as those supporting fax and data connections were added.

The next logical progression was to add support for interfaces to networks other than the PSTN, such as ISDN, Ethernet and IP. Finally, the internal architecture was migrated from a circuit-switched basis to a packet-switched basis, which allows other packet processing functions such as gateways and gatekeepers to coexist alongside station and trunk interfaces. And since many of these interfaces were compatible with IP, the term IP PBX, short for IP-based PBX was born (Figure 1a).

Another choice is a router-based architecture that leverages the investment that most enterprises have already made in a distributed IP-based data network. Minimal reconfiguration is typically required to upgrade the existing routers with VoIP capabilities, such as traffic management and Quality of Service (QoS) features, access and security functions, and other VoIP processing requirements. Network management and security functions are typically performed on a regional basis, while voice processing is done locally. Routers are placed at higher density sites where traffic is aggregated for transport to other locations. Leased lines connect these core routers with each other, plus links to other networks such as the PSTN or Internet. Single or remote users gain access to the core network through broadband Virtual Private Network (VPN) connections. If the voice or video information is in a digital format, it can be packetized and then transported over this router-based network along with emails, file transfers, and Web pages. Multimedia processors, such as gatekeepers and gateways, can be connected into this network like any other IP-enabled device (Figure 1b).

Note that the IP PBX-based architecture is more centralized, while the router-based architecture is more distributed. As would be expected, each approach has advantages and disadvantages. For the IP PBX network, a reconfiguration may involve fewer subsystems and intermediate steps. For the router network, sites can be migrated individually, with less disruption likely on the network as a whole. With possibly more sites to migrate, the implementation time may be lengthened.

Both of these approaches – IP PBX and router-based – share a common concern: will the new system interoperate with the existing systems, such as a voice mail processor, automatic call distributor (ACD) or call detail recorder? We will address this concern by first considering steps necessary to design and implement a VoIP network.

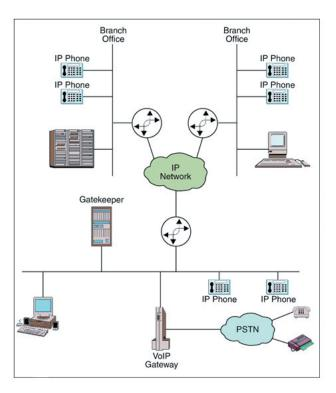


Figure 1b. Router-based Converged Network Copyright © 2005 DigiNet Corporation



A technical briefing series on VoIP and converged networks

2. Design and Implementation of the Voice over IP Network

The converged network is intended to support both voice and data communications, and the design process should consider both of these requirements. Each network presents unique challenges, however ten factors should be considered in all cases. Note that not all steps progress linearly, and that some feedback between steps is required (Figure 2):

- Define the objective of the converged network, including the applications to be supported, such as video conferencing or a voice-enabled Web site. Reduce this objective to a short mission statement so that all parties involved understand the challenges at hand. In addition, document other ancillary factors that are driving this project. For example, perhaps the PBX system is scheduled for an upgrade, and now is an appropriate time to consider an overhaul of the entire networking infrastructure. Other circumstances might be support for a new enterprise application that is not possible within the confines of the existing infrastructure, or carrier contracts that are about to renew and thus afford the opportunity for voice/data network consolidation.
- Understand the current voice and data operating environments. Include existing loading factors on LAN and WAN segments, plus the anticipated bandwidth requirements for any new data applications. Consider current call patterns and anticipated growth during your busy hour periods.
- 3. Prepare a System Requirements Document that delineates functions that the network must provide, and include the appropriate design objectives, such as end-toend delay, reliability, redundancy, and so on. Determine if one architectural infrastructure, such as the ITU-T's H.323 or IETF's SIP, is preferred for this network application. Also consider any changes that will be necessary to the telephone dialing plans, WAN links, IP subnets or other issues that could impact end users.
- 4. Consider the adjunct systems that will support this network, such as network management, network analysis, security, and end-user help desks. Verify that any of these support systems, such as the network management console or protocol analyzer, are also prepared to support the new environment. Modify the Systems Requirements Document as necessary based on the results of this study.
- 5. Consult with both current and prospective vendors to obtain their input on the systems requirements. Solicit input from other customers of your vendors, your colleagues, or other

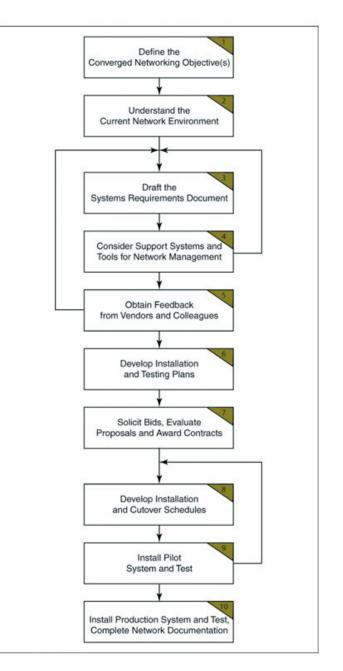


Figure 2. VoIP Network Design and Implementation Plan Copyright © 2005 DigiNet Corporation



network managers in similar industries that may have already experienced the same challenges. Modify the Systems Requirements Document as necessary based on the results of this input.

- 6. Develop installation and systems acceptance plans, including interoperability testing between various components. Also verify that all signaling protocols between dissimilar networks are compatible.
- 7. Solicit presentations and bids from qualified vendors, evaluate these proposals, and award the appropriate contracts. In some cases, it may be necessary to hold two rounds of bids: one that is open to all interested vendors, and a second round (called the short list) that is limited to the most qualified. Include in the bid documents the additional support systems that have been identified, such as network management and troubleshooting tools, so that acceptance testing of the system can proceed once installation is complete.
- 8. Develop an Installation and Cutover schedule with the winning vendor(s), plus other organizations (such as carriers) that are also part of the project. Verify the critical paths in the schedule, such as equipment order and circuit installation, and reach agreements from all involved parties regarding the importance of this schedule.
- 9. Install the new system in a test lab or pilot location, and test its operation and applications before expanding to the larger network. At this stage, it is also very helpful to use a protocol analyzer, such as the Sniffer Portable analyzer from Network General, to document successful communications transactions, such as call setups. This baseline documentation, done in a controlled environment, may prove quite helpful if deployment problems arise down the road. It is also helpful to verify that all dialing plan and network address changes have been successfully migrated to the new environment with this small group of stations before rolling out the implementation to hundreds or thousands of end users. Modify the Installation and Cut-over Schedule as necessary based on the results of this pilot installation.
- 10. As the production network installation proceeds, verify operation of all network components, including interoperability between multivendor systems and adjunct systems, such as voice mail processors. Conduct end user and system manager training classes, and document procedures that these individuals will need to know in order to be effective in the new environment. Complete the as-built drawings of the network and any other appropriate documentation as required.

3. Measuring the Quality of Service of VoIP Networks

Our previous discussions have considered the reliability differences between voice and data networks, where voice networks are designed for very high reliability — in part because of life-safety issues — and data networks operate from the perspective of "best efforts" service. But if your plans are to upgrade the existing voice network with a VoIP infrastructure, you cannot expect the end users to accept a downgrade in system performance — known as Quality of Service, or QoS — resulting from your efforts. Let's begin by looking at the factors that affect QoS, and then consider the industry standards that have been developed to measure those factors.

ITU-T Recommendation E.800 defines QoS as "The collective effect of service performance, which determines the degree of satisfaction of a user of the service." A number of network design and operations factors affect QoS. These factors include: packet loss and delays, the available bandwidth, the WAN protocols in use and their efficiencies, the presence of echo that is caused by impedance mismatches within the PSTN, the use of silence suppression that optimizes utilization of the communication facilities, and others.

However, perhaps the most important factor affecting the OoS is the amount of latency, or the delay of the end-to-end transmission. ITU-T Recommendation G.114, titled One Way Transmission Time, addresses these issues in detail. The objective that has been accepted for many years has been a maximum delay of 150 milliseconds (0.150 seconds) in one direction of transmission, although longer times, in the mid-200 millisecond range, may provide end-user-acceptable results. If this delay is significantly exceeded, then conversation becomes more difficult. As part of the network design, a delay budget may be developed to identify components of this end-to-end delay, as shown in Figure 3:

- Signal encoding/decoding algorithm, typically 15-37.5 milliseconds at both the origin and destination.
- Protocol processing overheads in components to include RTP, UDP, and IP information plus echo cancellation, typically less than 5 milliseconds.
- Bandwidth and utilization (loading) of the LAN and WAN channels, which may introduce framing and queuing delays in the range of 5-25 milliseconds, depending on the transmission rate.
- Routing, queuing, and propagation delays across the WAN which depend on transmission media and distance, typically 10-40 milliseconds.

A technical briefing series on VoIP and converged networks

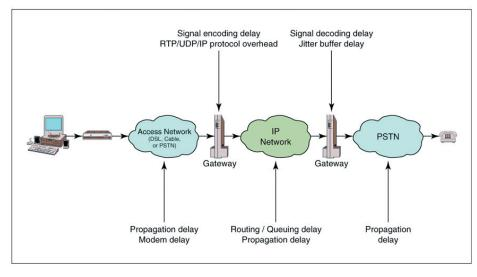


Figure 3. Sources of Delays within the VoIP Network Copyright © 2005 DigiNet Corporation

• Jitter, or variation in the arrival rates of the packets comprising the audio or video stream. Since the packetized voice samples may take different paths through the packet-switched network, arrival rates of those packets may vary. The receiver buffers the early-arriving packets and waits for the latecomers to catch up, which typically takes 20-40 milliseconds (or more).

Many of the above factors, such as WAN propagation delays, are fixed and cannot be improved. Others, such as the choice of signal encoder, are options that can affect network performance. Many encoding algorithms have been designed, some of which are published as ITU-T standards, and others that are proprietary to a particular vendor. These techniques differ in their underlying mathematical algorithms plus their end results. In general, algorithms that compress the voice (and thus conserve bandwidth) have higher processing delays and lower voice quality than algorithms that use no compression. For example, the ITU-T G.711 standard uses a Pulse Code Modulation (PCM) technique and transmits at 64 Kbps with a negligible coding delay. The G.723.1 standard uses two techniques: Algebraic Code Excited Linear Prediction (ACELP) at 6.3 Kbps, or Multipulse Maximum Likelihood Quantization (MP-MLQ) when operating at 5.3 Kbps, with a coding delay of 37.5 milliseconds. A third standard, G.729, uses Conjugate Structure Algebraic Code Excited Linear Prediction (CS-ACELP) coding and operates at 8 Kbps with a coding delay of 15 milliseconds, providing a middle point between these two extremes.

Thus, the network manager faces a tradeoff of bandwidth for delay, and must balance the higher cost of bandwidth with the

reality of lower QoS from increasing delays. This balance is sometimes achieved by using a higher bandwidth coder (such as G.711) for local communication, where bandwidth is more plentiful and less expensive. For calls that traverse the WAN, where bandwidth is scarce and more expensive, a bandwidth-conserving coder (such as G.729) is used.

For many years, the telephone industry has employed a very subjective rating system known as the Mean Opinion Score, or MOS, to measure the quality of telephone connections. This technique are defined in ITU-T P.800, and are based on the opinions of many testing volunteers who listen to a sample of voice traffic and rate the quality of that transmission. In doing so, they consider a number of factors that could degrade the quality of transmission, including loss, circuit noise, sidetone, talker echo, distortion, propagation time (or delay), and other transmission problems. The most well known test, described in Annex A of P.800, is called the Conversation Opinion Test. The volunteer subjects are asked to provide their opinion of the connection they have just been using, based on a five point scale:

Quality	Rating
Excellent	5
Good	4
Fair	3
Poor	2
Bad	1



Since the test subjects are human, and the testing therefore subjective, some variation in the scores is expected. For that reason a large number of people are used in the test, and their individual scores are averaged (hence the term "Mean" in Mean Opinion Score). A MOS of 4 is considered "toll quality" within the telephone industry, and is generally the accepted standard that is targeted for quality VoIP implementations.

Another ITU-T standard, P.862, defines telephone transmission quality tests that are more objective. The Perceptual Evaluation of Speech Quality (PESQ) defined in this standard also addresses the effects of filters, variable delay and coding distortions, and is thus applicable for both speech codec evaluation and end-to-end measurements. The PESQ algorithm is fairly complex, but nevertheless produces a summary output that is useful for benchmarking and comparison purposes. In summary, the P.800 MOS test is a subjective evaluation, while those tests defined in P.862 are objective measurements, with both widely used within the industry.

4. Interoperability Testing

Testing for interoperability between multivendor systems has been an important issue for enterprise network managers for many years. With multivendor converged networks, these test procedures take on greater complexity and importance. Fortunately, a trade organization, known as the International Multimedia Teleconferencing Association (IMTC), has developed a number of interoperability and testing profiles to make this work easier. The IMTC was formed in 1994 and is a nonprofit consortium of multimedia developers, manufacturers, and carriers. It focuses on open international multimedia standards and the need for interoperability between various systems and services. The IMTC is divided into a number of Working Groups that individually address key multimedia protocols or issues, including H.323, H.248/MEGACO, SIP, QoS, Security, and others.

One of the first efforts of the IMTC was to publish a Voice over IP Implementation Agreement (IA). This IA was developed to complement and clarify the ITU-T H.323 standard, thus making the product developer's job less ambiguous. For many of the architectural layers, several protocols are available and may be equally acceptable. For example, a number of voice encoding algorithms have been developed, including ITU-T G.711, G.723.1, G.728, G.729, and others. If one vendor chooses G.723.1, and another chooses G.728, the two devices will exchange bits, but not communicate. The IA eliminated this problem by recommending that all products support two ITU-T standardized codecs, G.711 and G.723.1, instead of leaving this selection to the discretion of the product developers. Suggestions for protocols at other architectural layers were made as well. Therefore, products

that were developed using the IA guidelines are much more likely to interoperate.

Another early effort of the IMTC was to develop an interoperability profile for gateway and gatekeeper operation known as the Interoperability NOW! (iNOW!) profile. This effort was focused at gateway-to-gateway, gatekeeper-to-gatekeeper and gatekeeper-to-exchange carrier interoperability, taking into account the various vendors and carriers that might be participating in a VoIP networking infrastructure.

Recent interoperability testing initiatives from the IMTC have focused on interoperability between various H.323-based systems. The IMTC Conferencing over IP (CoIP) activity group has developed an H.323 Interoperability Test Plan that specifies various call scenarios to be tested on an end-to-end basis. For example, call scenarios are defined between stations with and without the involvement of a gatekeeper; between two network zones requiring communication between the respective gatekeepers; and from an IP network through a gateway and across a WAN. Using these testing scenarios as a starting point, the enterprise network manager can develop similar procedures to assure interoperability on that network's unique infrastructure. Further information regarding the IMTC's work can be found on their Web site at www.imtc.org.

5. Advice from the Veterans

In conclusion, consider the following suggestions from network managers who have taken the converged networking path and have implemented VoIP services:

- Make sure that both the voice and the data networking staffs are buying into the converged networking concepts. The voice folks must understand IP, and the data folks must understand telephony signaling; however, both groups must have a thorough knowledge of audio/video transmission and performance requirements for all systems to successfully coexist.
- Understand your network traffic, call volumes, and calling patterns. If you do not know what the network utilization on your LAN or WAN is at the present time, what will happen when you add voice and/or video to the mix?
- The type of business that the VoIP network will support will play a factor in the overall design of the network. For example, if the network is supporting a call center, then you will have to focus on voice quality. However, if your network connects a number of remote offices or lightly used offices, then a focus on bandwidth and expense reduction may be more appropriate.

A technical briefing series on VoIP and converged networks

- When you are surveying the architectural choices, such as a PBX-based or router-based network, consider the experience you have had with your existing vendors. If you are uncertain which of these two options is better, look at your history of dealing with the respective vendors. Then extrapolate this experience into the more complex environment of the converged network.
- The choice of the ITU-T H.323 protocol or the IETF SIP protocol for signaling may come down to the recommendation of your preferred vendor. Take time to do your own study of this area, however, as both options have their advantages and disadvantages.
- Balance the issues of cost and QoS carefully. Many managers use cost to determine how much bandwidth to purchase, starting with the least possible amount and working up to an acceptable point of QoS. End users may not be very receptive to these experiments. Instead, start with a QoS objective on the test network, and see how much bandwidth is required to meet that objective.
- The codec selection may impact both network engineering and customer relations issues. A quality vs. bandwidth choice will be necessary, and compromises and/or tradeoffs may be necessary. For example, a low-rate codec that gives voice quality equivalent to cell phone calls may be adequate for internal calls between sites. In contrast, a higher rate and quality codec might be a better solution for calls to and from the customer response center.
- Realize that the location of application servers may impact the service provided by those servers. For example, voice mail servers sitting thousands of miles away from the end user may produce poorer voice quality and syllable breaks because of the higher round trip delays and effects of packet jitter.
- A VoIP network implementation may provide additional frustrations in dealing with the carriers involved, as the traditional carriers (both local exchange and interexchange) may view your migration to a VoIP network as a threat to their livelihood.
- Thoroughly evaluate operational parameters such as buffer sizes and silence suppression on the test network before moving to the production network.
- Schedule the implementation of the production network systems carefully, especially if a customer call center is involved. Remember that these applications are the economic fuel for your enterprise engine, and that you can't disrupt their business operations without consequences.

6. Looking Ahead

This is the third of six technical briefs on Converged Networks sponsored by Network General Corporation. Titles of current and future volumes in the series include:

- 1. *Introduction to Converged Networking:* A description of concepts and challenges of converged networks, including business, technical and operational issues.
- 2. Protocols for the VoIP and Converged Network: a look at the components of the converged network, the ITU-T and IETF multimedia protocols suites, and the protocols required by each component.
- 3. *Managing Call Flows Using H.323:* the operation of the H.323 family of multimedia protocols, illustrated with case studies and output from the Sniffer protocol analyzer that show converged network operation from the H.323 protocol perspective.
- 4. *Managing Call Flows Using SIP:* the operation of the Session Initiation Protocol (SIP) and the IETF multimedia protocol suite, again illustrated with case studies and output from the Sniffer protocol analyzer.
- 5. Supporting the VoIP and Converged Network: this concluding paper will deal with on-going support requirements, including: multivendor interoperability, traffic prioritization, WAN bandwidth optimization and quality of service optimization.

7. Acronyms and Abbreviations

CCITT	Consultative Committee for International Telephony and Telegraphy
CON	Connection-oriented network service
CNLS	Connectionless network service
DHCP	Dynamic Host Configuration Protocol
DNS	Domain Name System
ENUM	Electronic Numbers
ETSI	European Telecommunications Standards Institute
IETF	Internet Engineering Task Force
IP	Internet Protocol
IP PBX	Internet Protocol-based Private Branch Exchange
ISDN	Integrated Services Digital Network

A technical briefing series on VoIP and converged networks

ISDN Integrated Services Digital Network ITSP Internet Telephony Service Provider ITU-T International Telecommunication Union -Telecommunications Standard Sector LAN Local Area Network MGCP Media Gateway Control Protocol MOS Mean Opinion Score PBX Private Branch Exchange PDA Personal Digital Assistant PESQ Perceptual Evaluation of Speech Quality PSQM Perceptual Speech Quality Measurement PSTN Public Switched Telephone Network QoS Quality of Service Registration, Admission, and Status RAS RSVP Resource Reservation Protocol RTCP Real-time Control Protocol RTP Real-time Transport Protocol RTSP Real-time Streaming Protocol SAP Session Announcement Protocol SCCP Skinny Client Control Protocol SCTP Stream Control Transmission Protocol SDP Session Description Protocol SIP Session Initiation Protocol TCP Transmission Control Protocol TIPHON Telecommunications and Internet Protocol Harmonization Over Networks VoIP Voice over Internet Protocol VPN Virtual Private Network WAN Wide Area Network

About the Author and Sponsor

Mark A. Miller, P.E., is President of DigiNet Corporation, a Denver-based consulting engineering firm providing services in internetwork design, strategic planning, network management and new product development. Mr. Miller is the author of twenty books on network analysis, design, and management. His latest book is titled the *Internet Technologies Handbook*, published by John Wiley & Sons, Inc. (Hoboken, New Jersey). He is a frequent presenter at industry events and has taught at the Networld+Interop, Comdex, and many other conferences. He holds B.S. and M.S. degrees in electrical engineering, and is a registered professional engineer in four states. For more information, DigiNet Corporation may be reached at 303.682.5244 or on the Internet at www.diginet.com.

Network General, the global leader in network and application performance analysis, delivers a broad set of monitoring, troubleshooting, analysis, and reporting capabilities for VoIP and data networks through its Sniffer family of enterprise solutions – deployed at more than 13,000 customer organizations worldwide. These solutions are complemented by a consulting services organization that works closely with customers to assess their current network infrastructure and ensure their networks are properly instrumented to ensure optimal VoIP and data management. For more information on Network General solutions and services, visit our web site at www.networkgeneral.com, or call us at 1-800-SNIFFER.

Copyright

This paper is copyright $\ensuremath{\mathbb{C}}$ 2005 DigiNet Corporation. All rights reserved.

Limit of Liability/Disclaimer of Warranty

Information contained in this work has been obtained by the author, DigiNet Corporation and Network General from sources believed to be reliable. However, neither the author, nor DigiNet Corporation, nor Network General guarantee the accuracy or completeness published herein, and neither the author, nor DigiNet Corporation, nor Network General shall be responsible for any errors, omissions, or damages arising out of the use of this information. The author, DigiNet Corporation and Network General specifically disclaim any implied warranties of merchantability or fitness for a particular purpose. No warranty may be created or extended by sales representatives or written



sales materials. Neither the author, nor DigiNet Corporation, nor Network General shall be liable for any loss of profits or any other commercial damages, including but not limited to special, incidental, consequential, or other damages. This work is published with the understanding that the author, DigiNet Corporation and Network General are supplying information but are not attempting to render engineering or other professional services advice or strategies. If such services are required, please contact Network General at 1-800-SNIFFER to speak with a Network General professional.

Trademarks

DigiNet is a registered trademark of Digital Network Corporation.

Network General, Sniffer and the Network General logo are registered trademarks or trademarks of Network General Corporation and/or its affiliates in the United States and/or other countries. Only Network General Corporation makes Sniffer[®] brand products.

All other registered and unregistered trademarks in this document are the sole property of their respective owners.

About Network General Corporation

Network General, the global leader in network and application performance analysis, delivers a broad set of monitoring, troubleshooting, analysis, and reporting capabilities for VoIP and data networks through its Sniffer family of enterprise solutions – deployed at more than 13,000 customer organizations worldwide. These solutions are complemented by a consulting services organization that works closely with customers to assess their current network infrastructure and ensure their networks are properly instrumented to ensure optimal VoIP and data management. For more information on Network General solutions and services, visit our web site at www.networkgeneral.com, or call us at 1-800-SNIFFER.

For more information on Network General solutions and services, please visit our web site at WWW.NETWORKGENERAL.COM, or call us at 1-800-764-3337 or 1-408-571-5000

